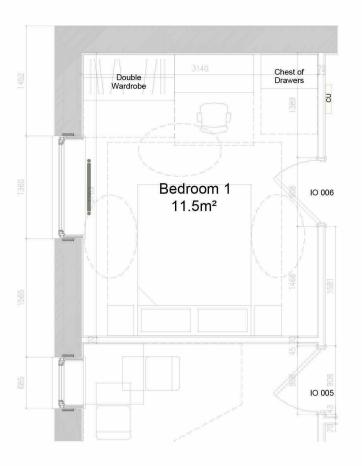
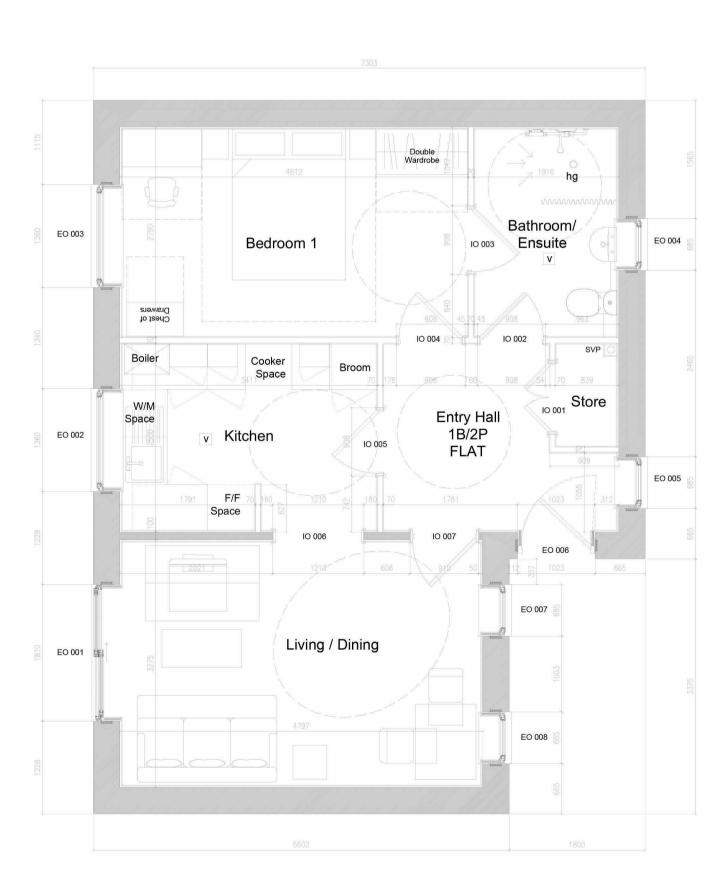


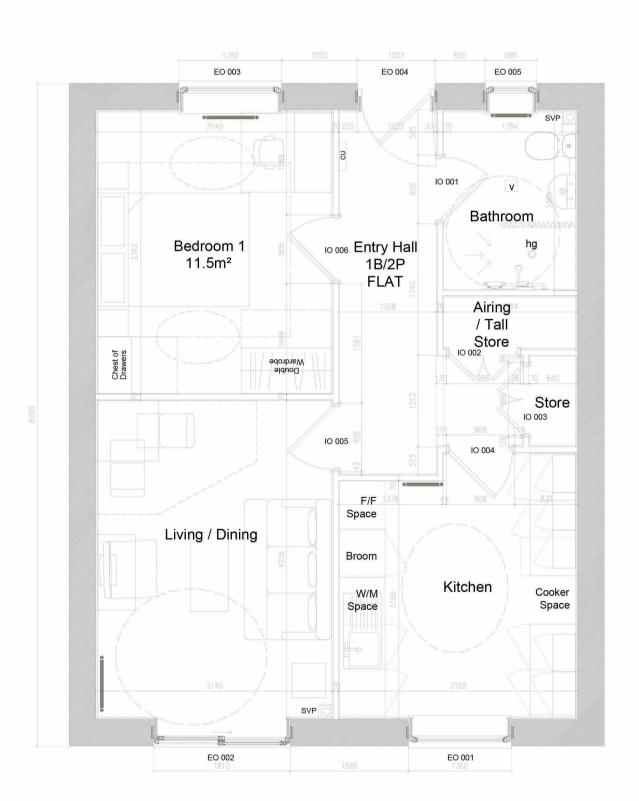
FLAT TYPE B. (50.6m<sup>2</sup> GIFA) GROUND FLOOR. UNIT 1. ADDITIONAL WINDOWS TO BEDROOM and LIVING.



FLAT TYPE C. (50.6m<sup>2</sup> GIFA) FIRST FLOOR. UNIT 8. ADDITIONAL WINDOWS TO BEDROOM and LIVING.



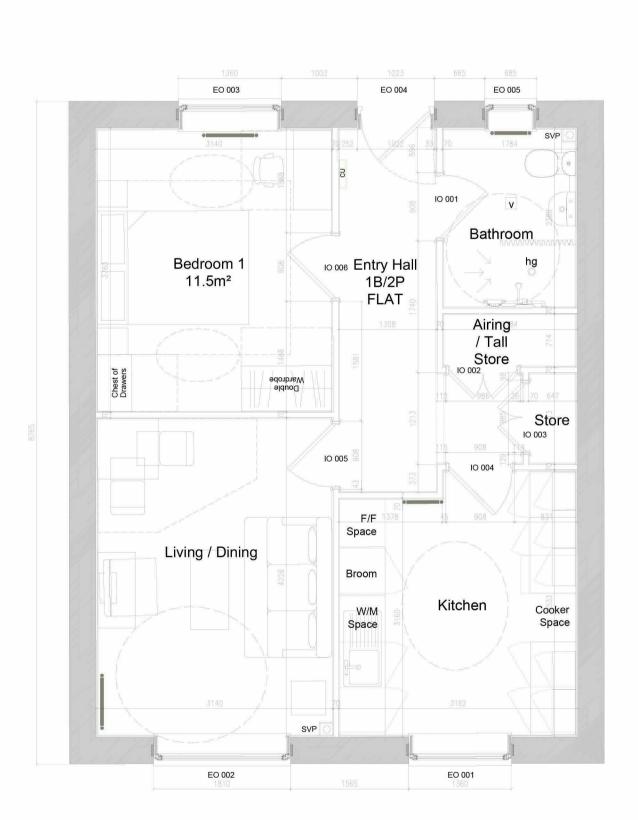
FLAT TYPE A. (50.7m<sup>2</sup> GIFA) GROUND FLOOR. UNIT 7.



FLAT TYPE B. (50.6m<sup>2</sup> GIFA) GROUND FLOOR. UNITS:

1, 3 AND 5.

2, 4 AND 6 (HANDED).



FLAT TYPE C. (50.6m<sup>2</sup> GIFA) FIRST FLOOR. UNITS: 8, 10 AND 12.

9 AND 11 (HANDED).

Proposed Extension & Adaptations at Great Western Court, Hereford for Railway Housing Association

1:50

Do not scale from this drawing. Only figured dimensions are to be taken from this

Contractor must verify all dimensions on site before commencing any work or shop

Work within the CDM 2015 Regulations is not to start until a Health and Safety Plan

This drawing is copyright and must not be reproduced without consent of Ingreen

L Landscape **S** Survey

**OS** Ordnance Survey

Report any discrepancies to the Ingreen Architectural Solutions Ltd before

M Marketing

C:\Users\lan Bateman\Dropbox\Pillar III Developments (1)\A 191202 - Great Western Court For RHA\Ingreen Drawings\Great Western Court Tender Master

TNT Tenant

AB As Built

P01 Amended and Re-issued for Tender IB 25.05.21

Architectural Solutions Ltd

A.dwg REVISIONS

DRAWING STATUS/TYPE KEY

This drawing originates from the CAD file:

Proposed Flat Types - New Types A, B & C



SCALE BAR - 1:50