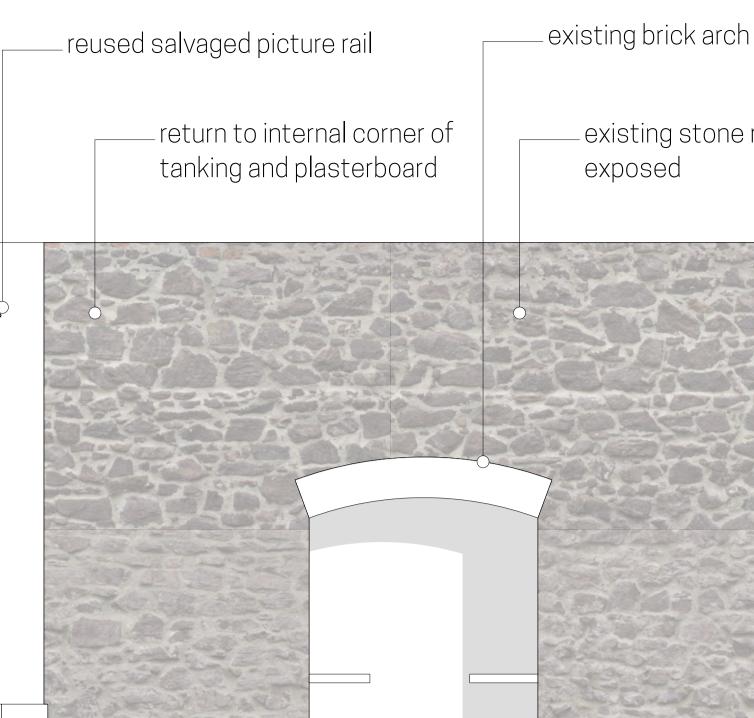


1:50@A11:100@A3

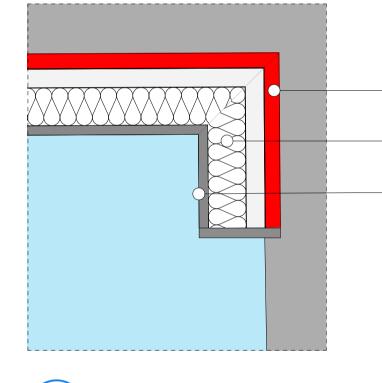
PROPOSED PLANS 1:50@A1/1:100@A3





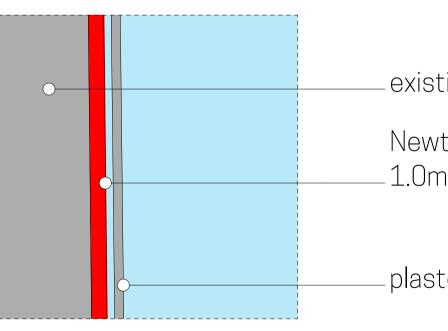
PROPOSED LIVING ROOM INTERNAL ELEVATION 1:50 @ A1 1:100 @ A3

Detail C. - Newtonlath tanking to internal reveal

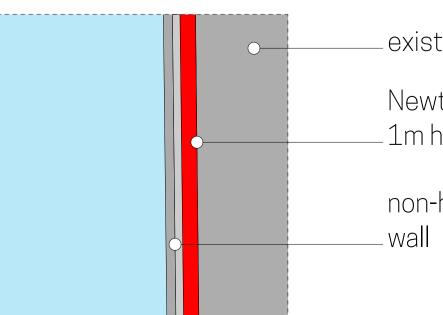


Kingspan Insulation

Detail D - ground floor internal kitchen wall



Detail E - ground floor internal hall wall E



existing stone retained



- Newtonlath tanking system

plasterboard lining

existing wall

Newtonlath tanking system 1.0m high up wall

plasterboard lining

existing wall

Newtonlath tanking system 1m high up wall

non-hydraulic plaster to entire

l Notes this drawing is copyright to Koda Architects Ltd. | do NOT scale off this drawing | all dimensions to be checked on site - do not rely on these measurements | any errors or discrepancies to be reported to the architect immediately

DESCRIPTION:

DATE

REV:



T: 01432 805459

E: info@kodaarchitects.com W: www.kodaarchitects.com

MANBRO Client:

Site Address:

10 WYE STREET ROSS-ON-WYE HEREFORDSHIRE

DWG No:	2062	2000
Date:	JUNE 2023	
Rev:	С	
Scale:	1:50@A1/1:100@A3	
Drawn by:	AW	
Status:	PLANNING	
Drawing title:	PROPC	SED PLANS